



# / nLight Lighting Controls Platform

### Not just smarter. Easier.

nLight is a digital lighting controls solution that offers wired and wireless lighting controls that easily connect luminaires, sensors, and other control devices to create a digital network.

The nLight platform of products enables ease in specification, installation, and ownership, making it the go-to digital lighting controls platform for specifiers, contractors, and building owners.



### / TABLE OF CONTENTS

O 4		D .		D -1 1-	_
04		Requiremen	ts for Common	Ruildina	Shares
<del></del>	-	11C quil Cillicil	to for Committee	Dullaling	JPaccs

- 05 How to Use This Guide
- 06 Enclosed Office Solutions
- 08 Conference Room Solutions
- 10 Classroom Solutions
- **12** Gymnasium Solutions
- 13 Stairwell Solutions
- 14 Open Plan Office Solutions
- 16 Lobby Solutions
- 18 Corridor Solutions
- 20 Restroom Solutions
- Warehouse Storage Solutions
- 23 Parking Garage Solutions
- 24 Site Lighting Solutions
- 25 Facade and Landscaping Solutions
- 26 nLight Hybrid Networked Lighting Control
- 27 Requirements Overview
- 28 Emergency Lighting
- 29 nLight Enabled Luminaires





### / ABOUT

#### **About IECC 2021**

The International Energy Conservation Code (IECC) 2021 is a residential and commercial building energy code. The IECC has been adopted by many states and municipalities. The intention of this code is to reduce energy consumption by outlining design and construction requirements which include specific constraints for lighting controls. The use of lighting controls to synchronize light levels with daylight, occupancy, and scheduled/manual inputs are required in order to be compliant.

### **About This Guide**

Acuity Brands® offers the nLight® IECC Applications Guide as a reference of typical nLight layouts that help make code compliance quicker and easier. The Acuity Brands Design Services Team is also available to support engineers and contractors with detailed design, submittal, and installation. For additional information, please contact your Acuity Brands Sales Representative.

### About nLight

nLight® is a sensor-based digital lighting controls solution that offers wired and wireless lighting controls that easily connect luminaires, sensors, and other control devices to create one digital lighting controls platform to aid in code compliance, reduce energy, and enable advanced networked capabilities. Ideal for practically any application, small to large, indoor to outdoor, nLight offers lighting controls that scale from one room to an entire floor, from one floor to an entire building, from one building to an entire campus.

The chart below is an overview of the Code Requirements for Common Building Spaces. Please use this information as a guide. For specific code requirements please refer to the IECC code.

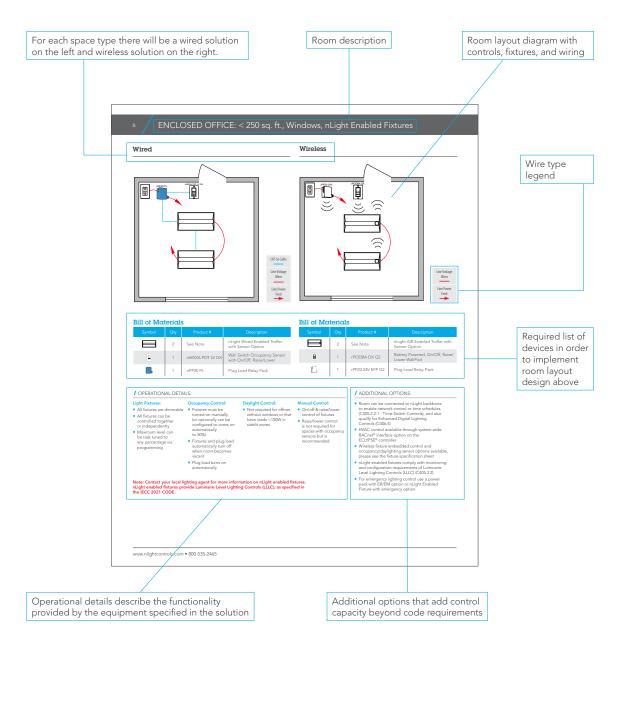
					Indoor Space Type								
	Control Requirement*	Code Provision	Code Summary*	Enclosed Office, Copy / Print, Open Office <300ft	Conference, Meeting, Multipurpose Room	Classroom, Lecture Hall, Training Room	Gymasium	Non-Exit Stairwell	Open Plan Office	Lobby	Corridor	Restroom	Warehouse
	Manual-On or AutoOn ≤ 50%	C405.2.1.1.2	Automatically controlled spaces must be controlled to automatically turn the lighting on to not more than 50% power.	<b>~</b>	<b>~</b>	<b>~</b>	<b>~</b>						
	Full Automatic-On	C405.2.1.1, exception	Automatically controlled spaces are allowed to turn on to full.					<b>~</b>	<b>~</b>	<b>~</b>		<b>~</b>	<b>✓</b>
	Manual Control (Local Switch)	C405.2.1.1.3	Areas with occupant sensors shall incorporate a manual control to allow occupants to turn fixtures off.	<b>✓</b>	<b>✓</b>	<b>*</b>	<b>~</b>						<b>~</b>
On-Off Control	Auto Reduce Light Level via Occupancy	C405.2.1.2.2 C405.2.1.3.4 C405.2.1.4 C405.2.7.3.2 C405.2.8.1	Occupancy sensors shall automatically reduce lighting.						<b>~</b>		(and)		<b>~</b>
JU-u0	Time-Switch Controls (via System Controller)	C405.2.2.1 C405.2.7.2 C405.2.7.3.1.1 C405.2.7.3.1.2	Each area not provided with occupant sensor controls shall be provided with time switch controls.					<b>4</b>	<b>4</b>	<b>V</b>	<b>*</b>		<b>*</b>
	Full Auto-Off via Occupancy Sensor	C405.2.1.1.1 C405.2.7.3.1.3	Fixtures must automatically turn off within 20 minutes of all occupants leaving the space.	<b>~</b>	<b>✓</b>	<b>~</b>	<b>~</b>	(or)	(or)	(or)	(or)	<b>~</b>	(or)
	Light Reduction Controls	C405.2.3.1	Spaces shall have a manual control that allows the occupant to reduce the connected lighting load uniformly by not less than 50%.					<b>*</b> **		**			
	Automatic Receptacle Control	C405.11.1	50% of all receptacles, and 25% of branch circuit feeders installed for modular furniture, shall be automatically turned off by an occupant sensor within 20 minutes of all occupants leaving the space.	•	✓	✓			<b>~</b>				
Daylight Control	Daylight- Responsive Controls	C405.2.4.1 C405.2.4.2 C405.2.7.1 C405.2.8.2 C405.2.8.3	Daylight-responsive controls shall be provided.	•	<b>✓</b>	<b>✓</b>	<b>~</b>		<b>~</b>	<b>~</b>			•

#### Notes

<sup>\*</sup>This summary is for general information purposes only and is provided without any warranty as to accuracy, completeness, or otherwise. The user should read the applicable code sections for more complete and detailed descriptions of code requirements and exceptions and should consult with a professional engineer or other competent advisor before making any decision or taking any action based on this summary.

<sup>\*\*</sup>Light-reduction control required in conjunction with time-switch control where occupancy sensors are not provided.





CAT-5e Cable

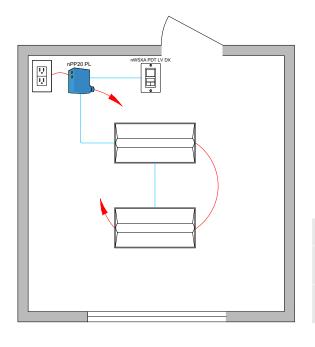
Line Voltage

Wires

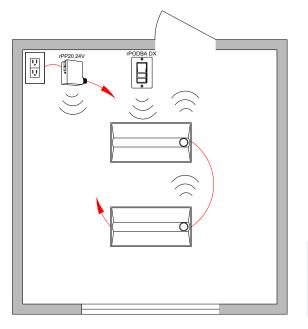
Normal Power

Feed

### Wired



# Wireless



### Line Voltage Wires Normal Power Feed

### **Bill of Materials**

Symbol	Qty	Product #	Description
	2	See Note	nLight Wired Enabled Troffer with Sensor Option
H	1	nWSXA PDT LV DX	Wall Switch Occupancy Sensor with On/Off, Raise/Lower
	1	nPP20 PL	Plug Load Relay Pack

#### **Bill of Materials**

Symbol	Qty	Product #	Description
	2	See Note	nLight AIR Enabled Troffer with Sensor Option
Ė	1	rPODBA DX G2	Battery Powered, On/Off, Raise/ Lower WallPod
	1	rPP20 24V EFP G2	Plug Load Relay Pack

#### / OPERATIONAL DETAILS:

### **Light Fixtures:**

- All fixtures are dimmable
- All fixtures can be controlled together or independently
- Maximum level can be task tuned to any percentage via programming

### Occupancy Control:

- Fixtures must be turned on manually (or optionally can be configured to come on automatically to 50%)
- Fixtures and plug load automatically turn off when room becomes vacant
- Plug load turns on automatically

### **Daylight Control:**

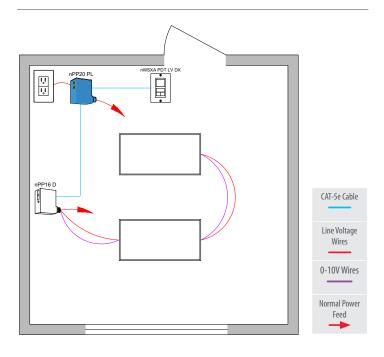
 Not required for offices without windows or that have loads <150W in sidelit zones

#### Manual Control:

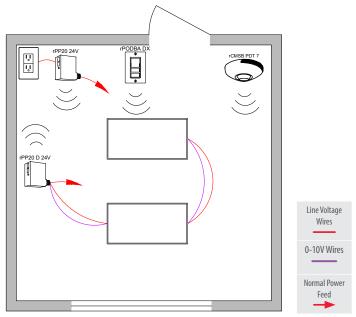
- On/off & raise/lower control of fixtures
- Raise/lower control is not required for spaces with occupancy sensors but is recommended

#### / ADDITIONAL OPTIONS:

- Room can be connected to nLight backbone to enable network control or time schedules (C405.2.2.1 - Time-Switch Controls), and also qualify for Enhanced Digital Lighting Controls (C406.4)
- HVAC control available through system-wide BACnet® interface option on the ECLYPSE® controller
- Wireless fixture embedded control and occupancy/daylighting sensor options available, please see the fixture specification sheet
- nLight enabled fixtures comply with monitoring and configuration requirements of Luminaire Level Lighting Controls (LLLC) (C405.2.5)
- For emergency lighting control use a power pack with ER/EM option or nLight Enabled Fixture with emergency option



### Wireless



### **Bill of Materials**

	Qty	Product #	Description
	1	nPP16 D EFP	Relay Pack with 0-10V Dimming Output
	1	nWSXA PDT LV DX	Wall Switch Occupancy Sensor with On/Off, Raise/Lower
	1	nPP20 PL	Plug Load Relay Pack

### **Bill of Materials**

Symbol	Qty	Product #	Description
	1	rPP20 D 24V EFP G2	Relay Pack with 0-10V Dimming Output
	1	rPP20 24V EFP G2	Plug Load Relay Pack
Ė	1	rPODBA DX G2	Battery Powered, On/Off, Raise/ Lower WallPod
	1	rCMSB PDT 7 G2	Battery Powered Occupancy and Daylight Sensor

### / OPERATIONAL DETAILS:

#### **Light Fixtures:**

- All fixtures are dimmable
- All fixtures are controlled together
- Maximum level can be task tuned to any percentage via programming

### **Occupancy Control:**

- Fixtures must be turned on manually (or optionally can be configured to come on automatically to 50%)
- Fixtures and plug load automatically turn off when room becomes vacant
- Plug load turns on automatically

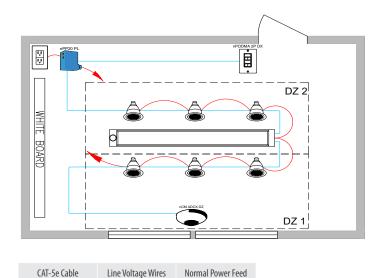
### **Daylight Control:**

 Not required for offices without windows or that have loads <150W in sidelit zone

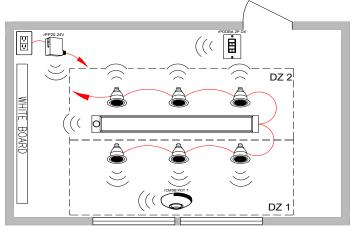
#### **Manual Control:**

- On/off & raise/lower control of fixtures
- Raise/lower control is not required for spaces with occupancy sensors but is recommended

- Room can be connected to nLight backbone to enable network control or time schedules (C405.2.2.1 - Time-Switch Controls), and also qualify for Enhanced Digital Lighting Controls (C406.4)
- HVAC control available through system-wide BACnet<sup>®</sup> interface option on the ECLYPSE<sup>®</sup> controller
- For emergency lighting control use a power pack with ER/EM option or nLight Enabled Fixture with emergency option



### Wireless





#### **Bill of Materials**

Symbol	Qty	Product #	Description
0	1	See Note	nLight Wired Enabled Linear Fixture with Sensor Option
	6	See Note	nLight Wired Enabled Downlight Fixture
	1	nPODMA 2P DX	2-Pole, On/Off, Raise/Lower WallPod
	1	nPP20 PL	Plug Load Relay Pack
	1	nCM ADCX DZ RJB	Dual Zone Daylight Sensor

### **Bill of Materials**

Symbol	Qty	Product #	Description
o	1	See Note	nLight AIR Enabled Linear Fixture with Sensor Option
	6	See Note	nLight AIR Enabled Downlight Fixture
	1	rPODBA 2P DX G2	Battery Powered, 2-Pole, On/ Off, Raise/Lower WallPod
	1	rPP20 24V EFP G2	Plug Load Relay Pack
	1	rCMSB PDT 7 G2	Battery Powered Occupancy and Daylight Sensor

#### / OPERATIONAL DETAILS:

#### **Light Fixtures:**

- All fixtures are dimmable
- Maximum level can be task tuned to any percentage via programming
- A/V zone can be programmed to control two fixtures in front of the whiteboard

#### **Occupancy Control:**

- Fixtures must be turned on manually (or optionally can be configured to come on automatically to 50%)
- Fixtures and plug load automatically turn off when room becomes
- Plug load turns on automatically

#### **Daylight Control:**

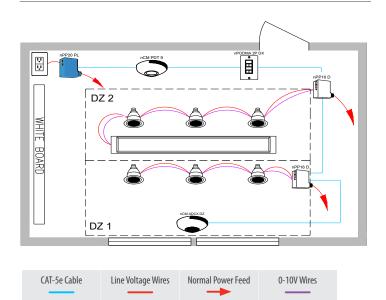
- Smooth continuous dimming
- Daylight zones sizes defined by window size or skylight placement (not shown)
- Not required for areas without windows or that have loads <150w in sidelit zones

#### Manual Control:

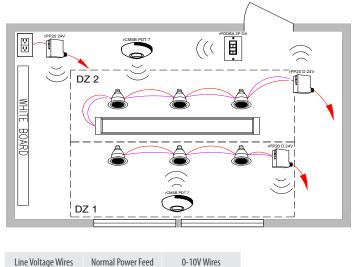
- On/off & raise lower control of two zones of fixtures
- Raise/lower control is not required for spaces with occupancy sensors but is recommended

#### / ADDITIONAL OPTIONS:

- Room can be connected to nLight backbone to enable network control or time schedules (C405.2.2.1 - Time-Switch Controls), and also qualify for Enhanced Digital Lighting Controls (C406.4)
- HVAC control available through system-wide BACnet® interface option on the ECLYPSE controller
- Wireless fixture embedded control and occupancy/ daylighting sensor options available, please see the fixture specification sheet
- nLight enabled fixtures comply with monitoring and configuration requirements of Luminaire Level Lighting Controls (LLLC) (C405.2.5)
- For emergency lighting control use a power pack with ER/EM option or nLight Enabled Fixture with emergency option



### Wireless



#### **Bill of Materials**

Symbol	Qty	Product #	Description
	2	nPP16 D EFP	Relay Pack with 0-10V Dimming Output
Ė	1	nPODMA 2P DX	2-Pole, On/Off, Raise/ Lower WallPod
	1	nCM PDT 9 RJB	Occupancy Sensor
	1	nCM ADCX DZ RJB	Dual Zone Daylight Sensor
	1	nPP20 PL	Plug Load Relay Pack

### **Bill of Materials**

Symbol	Qty	Product #	Description
	2	rPP20 D 24V EFP G2	Relay Pack with 0-10V Dimming Output
Ė	1	rPODBA 2P DX G2	Battery Powered, 2-Pole, On/ Off, Raise/Lower WallPod
	2	rCMSB PDT 7 G2	Battery Powered Occupancy and Daylight Sensor
	1	rPP20 24V EFP G2	Plug Load Relay Pack

### / OPERATIONAL DETAILS:

#### **Light Fixtures:**

- All fixtures are dimmable
- Maximum level can be task tuned to any percentage via programming

#### **Occupancy Control:**

- Fixtures must be turned on manually (or optionally can be configured to come on automatically to 50%)
- Fixtures and plug load automatically turn off when room becomes vacant
- Plug load turns on automatically

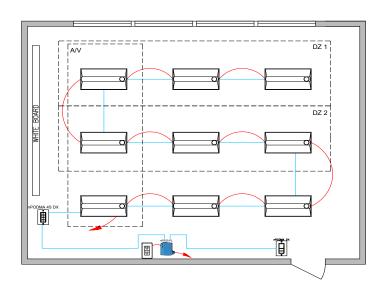
#### Daylight Control:

- Smooth continuous dimming
- Daylight zones sizes defined by window size or skylight placement (not shown)
- Not required for areas without windows or that have loads <150W in sidelit zones

#### **Manual Control:**

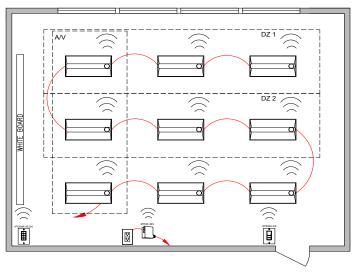
- On/off & raise lower control of two zones of fixtures
- Raise/lower control is not required for spaces with occupancy sensors but is recommended

- Room can be connected to nLight backbone to enable network control or time schedules (C405.2.2.1 - Time-Switch Controls), and also qualify for Enhanced Digital Lighting Controls (C406.4)
- HVAC control available through system-wide BACnet® interface option on the ECLYPSE controller
- For emergency lighting control use a power pack with ER/EM option or nLight Enabled Fixture with emergency option





### Wireless



Line Voltage Wires	Normal Power Feed
Lille voltage villes	Normal rower reeu
	-

### **Bill of Materials**

Symbol	Qty	Product #	Description
	9	See Note	nLight Wired Enabled Troffer with Sensor Option
	1	nPODMA DX	On/Off, Raise/Lower WallPod
	1	nPP20 PL	Plug Load Relay Pack
Ē	1	nPODMA 4S DX	Teacher Station — 4 Scene Control with Master On/Off & Raise/Lower

### **Bill of Materials**

Symbol	Qty	Product #	Description
	9	See Note	nLight AIR Enabled Troffer with Sensor Option
Ů,	1	rPODBA DX G2	Battery Powered, On/Off, Raise/Lower WallPod
Ē	1	rPODBA 4S DX G2	Teacher Station — Battery Powered 4 Scene Control with Master On/Off & Raise/Lower
	1	rPP20 24V EFP G2	Plug Load Relay Pack

### / OPERATIONAL DETAILS:

#### **Light Fixtures:**

- All fixtures are dimmable
- All fixtures are controlled together or independently
- Maximum level can be task tuned to any percentage via programming

### Occupancy Control:

- Fixtures must be turned on manually (or optionally can be configured to some on automatically to 50%)
- Fixtures and plug load automatically turn off when room becomes vacant
- Plug load turns on automatically

### Daylight Control:

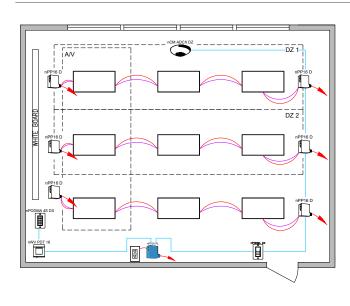
- Smooth continuous dimming
- Daylight zones sizes defined by window size or skylight placement (not shown)
- Not required for areas without windows or that have loads <150W in sidelit zones

#### **Manual Control:**

- On/off & raise/lower control of entire room
- Teacher station with 4 preset scenes
- Raise/lower control is not required for spaces with occupancy sensors but is recommended

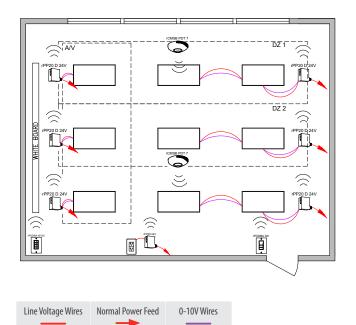
### / ADDITIONAL OPTIONS:

- Room can be connected to nLight backbone to enable network control or time schedules (C405.2.2.1 - Time-Switch Controls), and also qualify for Enhanced Digital Lighting Controls (C406.4)
- HVAC control available through system-wide BACnet<sup>®</sup> interface option on the ECLYPSE controller
- Wireless fixture embedded control and occupancy/ daylighting sensor options available, please see the fixture specification sheet
- nLight enabled fixtures comply with monitoring and configuration requirements of Luminaire Level Lighting Controls (LLLC) (C405.2.5)
- For emergency lighting control use a power pack with ER/EM option or nLight Enabled Fixture with emergency option





### Wireless



### **Bill of Materials**

Symbol	Qty	Product #	Description
	6	nPP16 D EFP	Relay Module with 0-10V Dimming Output
ř	1	nPODMA DX	On/Off, Raise/Lower WallPod
	1	nWV PDT 16	Dual Technology Wide View Occupancy Sensor
Ē	1	nPODMA 4S DX	Teacher Station — 4 Scene Control with Master On/Off & Raise/Lower
	1	nCM ADCX DZ RJB	Dual Zone Daylight Sensor
	1	nPP20 PL	Plug Load Relay Pack

### **Bill of Materials**

Symbol	Qty	Product #	Description
	6	rPP20 D 24V EFP G2	Relay Pack with 0-10V Dimming Output
ů ů	1	rPODBA DX G2	Battery Powered, On/Off, Raise/Lower WallPod
	2	rCMSB PDT 7 G2	Battery Powered Occupancy and Daylight Sensor
	1	rPODBA 4S DX G2	Teacher Station — Battery Powered 4 Scene Control with Master On/Off & Raise/Lower
	1	rPP20 24V EFP G2	Plug Load Relay Pack

### / OPERATIONAL DETAILS:

### **Light Fixtures:**

- All fixtures are dimmable
- Each row can be controlled independently
- Maximum level can be task tuned to any percentage via programming

#### Occupancy Control:

- Fixtures must be turned on manually (or optionally can be configured to come on automatically to 50%)
- Fixtures and plug load automatically turn off when room becomes vacant
- Plug load turns on automatically

### **Daylight Control:**

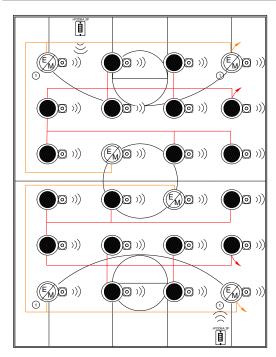
- Smooth continuous dimming
- Daylight zones sizes defined by window size or skylight placement (not shown)
- Not required for areas without windows or that have loads <150W in sidelit zones

### Manual Control:

- Master on/off & raise/ lower control of entire room
- Teacher station with 4 preset scenes
- Raise/lower control is not required for spaces with occupancy sensors but is recommended

- Room can be connected to nLight backbone to enable network control or time schedules (C405.2.2.1 - Time-Switch Controls), and also qualify for Enhanced Digital Lighting Controls (C406.4)
- HVAC control available through system-wide BACnet<sup>®</sup> interface option on the ECLYPSE controller
- For emergency lighting control use a power pack with ER/EM option or nLight Enabled Fixture with emergency option

### Wireless with nLight Enabled Fixtures



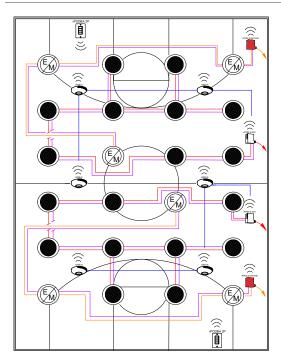
Fixture(s) assumed to include nLight AIR EM emergency options. For battery backup option, no dedicated emergency circuit necessary. nLight AIR devices with an EM option must be grouped with a normal power sensing device to exit emergency operation. See control device spec sheet for details.



### **Bill of Materials**

Symbol	Qty	Product #	Description
<b>©</b> ®	18	See Notes	nLight AIR Enabled Fixture with Sensor Option
<b>©</b> o	6	See Notes	nLight AIR Enabled Fixture with Sensor and EM Option
0	2	rPODBA 2P G2	Battery Powered, 2-Pole, On/Off WallPod

### Wireless with 0-10V Dimming Fixtures



nLight AIR devices with an EM option must be grouped with a normal power sensing device to exit emergency operation. See control device spec sheet for details.

Low Voltage Wires	0-10V Wires	Line Voltage Wires	Normal Power Feed	EMG Power Feed
			<b>-</b>	<b>—</b>

### **Bill of Materials**

Symbol	Qty	Product #	Description
	2	rPP20 D 24V EFP G2	Relay Pack with 0-10V Dimming Output
	2	rPP20 D 24V EM EFP G2	Emergency Relay Pack with 0-10V Dimming Output
0	2	rPODBA 2P G2	Battery Powered, 2-Pole, On/Off WallPod
	6	rCMS 6 G2	High Bay Occupancy Sensor

### / OPERATIONAL DETAILS:

#### **Light Fixtures:**

- Maximum level can be task tuned to any percentage via programming

### **Occupancy Control:**

- All fixtures are dimmable
   Fixtures automatically go to full bright when occupied
  - Fixtures automatically turn off or optionally can be configured to drop to low dim setting when space becomes vacant

### Daylight Control:

- Daylight responsive controls lights to full off when adequate daylight
- Not required for spaces without skylights or that have loads <150W in toplit zones

#### **Manual Control:**

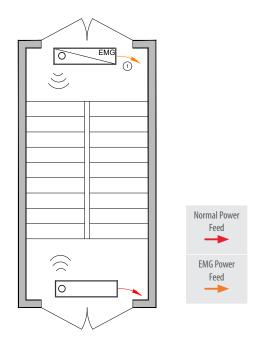
- On/off & raise/lower control of fixtures
- Raise/lower control is not required for spaces with occupancy sensors but is recommended

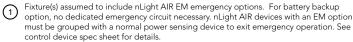
### / ADDITIONAL OPTIONS:

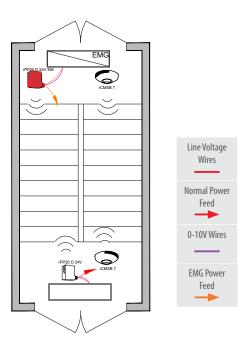
- Room can be connected to nLight backbone to enable network control or time schedules (C405.2.2.1 - Time-Switch Controls), and also qualify for Enhanced Digital Lighting Controls (C406.4)
- HVAC control available through system-wide BACnet® interface option on the ECLYPSE
- Wireless fixture embedded control and occupancy/daylighting sensor options available, please see the fixture specification sheet
- nLight enabled fixtures comply with monitoring and configuration requirements of Luminaire Level Lighting Controls (LLLC) (C405.2.5)

### Wireless with nLight Enabled Fixtures

### Wireless with 0-10V Dimming Fixtures







nLight AIR devices with an EM option must be grouped with a normal power sensing device to exit emergency operation. See control device spec sheet for details.

### **Bill of Materials**

Symbol	Qty	Product #	Description
0	1	See Note	nLight AIR Enabled Fixture with Sensor Option
	1	See Note	nLight AIR Enabled Fixture with Sensor and EM Option

### **Bill of Materials**

Symbol	Qty	Product #	Description
	1	rPP20 D 24V EFP G2	Relay Pack with 0-10V Dimming Output
	1	rPP20 D 24V EM EFP G2	Emergency Relay Pack with 0-10V Dimming Output
	2	rCMSB PDT 7 G2	Battery Powered Occupancy Sensor

### / OPERATIONAL DETAILS:

#### **Light Fixtures:**

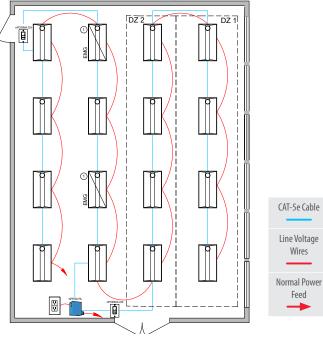
- All fixtures are dimmable
- Maximum level can be task tuned to any percentage via programming

### Occupancy Control:

- Fixtures automatically go to full bright when occupied
- Fixtures automatically turn off or optionally can be configured to drop to low dim setting when space becomes vacant

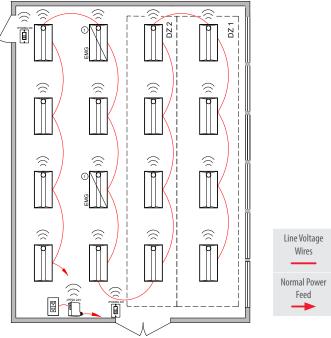
Note: Contact your local lighting agent for more information on nLight enabled fixtures. nLight enabled fixtures provide Luminaire Level Lighting Controls (LLLC), as specified in the IECC 2021 CODE.

- Room can be connected to nLight backbone to enable network control or time schedules (C405.2.2.1 - Time-Switch Controls), and also qualify for Enhanced Digital Lighting Controls (C406.4)
- HVAC control available through system-wide BACnet<sup>®</sup> interface option on the ECLYPSE controller
- Wireless fixture embedded control and occupancy/ daylighting sensor options available, please see the fixture specification sheet
- nLight enabled fixtures comply with monitoring and configuration requirements of Luminaire Level Lighting Controls (LLLC) (C405.2.5)
- For emergency lighting control use a power pack with ER/EM option or nLight Enabled Fixture with emergency option



Ome nLight enabled emergency fixtures require separate normal and emergency connections. Wiring shown assumes battery backup emergency option. See fixture spec sheets for options and details.

### Wireless



Some nLight AIR enabled emergency fixtures require separate normal and emergency connections. Wiring shown assumes battery backup emergency option. See fixture spec sheets for options and details.

### **Bill of Materials**

Symbol	Qty	Product #	Description
	14	See Note	nLight Wired Enabled Troffer with Sensor Option
	2	See Note	nLight Wired Enabled Troffer with Battery Option (typical) and Sensor Option
	2	nPODMA DX	On/Off, Raise/Lower WallPod
	1	nPP20 PL	Plug Load Relay Pack

### **Bill of Materials**

Symbol	Qty	Product #	Description
	14	See Note	nLight AIR Enabled Troffer with Sensor Option
	2	See Note	nLight AIR Enabled Troffer with Sensor and Battery Option
Ė	2	rPODBA DX G2	Battery Powered, On/Off, Raise/Lower WallPod
	1	rPP20 24V EFP G2	Plug Load Relay Pack

#### / OPERATIONAL DETAILS:

#### **Light Fixtures:**

- All fixtures are dimmable
- All fixtures are controlled together or independently
- Maximum level can be task tuned to any percentage via programming

### Occupancy Control:

- General lighting in each control zone may turn on to 100% upon occupancy. Unoccupied zones may come on automatically to not more than 20% or may stay off
- Fixtures and plug load automatically turn off when room becomes
- General lighting must be controlled in zones not greater than 600 sq. ft.
- Plug load turns on automatically

### **Daylight Control:**

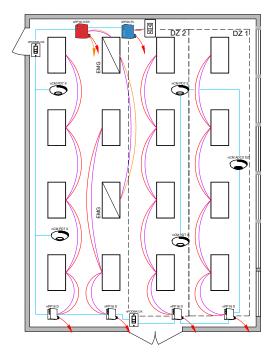
- Smooth continuous dimming
- Daylight zones sizes defined by window size or skylight placement (not shown)
- Not required for offices without windows or that have loads <150W in sidelit zones

#### Manual Control:

- On/off & raise/lower control
- Raise/lower control is not required for spaces with occupancy sensors but is recommended

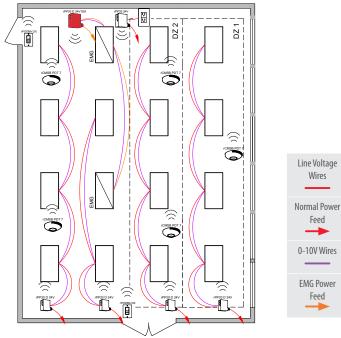
#### / ADDITIONAL OPTIONS:

- Room can be connected to nLight backbone to enable network control or time schedules (C405.2.2.1 - Time-Switch Controls), and also qualify for Enhanced Digital Lighting Controls (C406.4)
- HVAC control available through system-wide BACnet<sup>®</sup> interface option on the ECLYPSE controller
- Wireless fixture embedded control and occupancy/ daylighting sensor options available, please see the fixture specification sheet
- nLight enabled fixtures comply with monitoring and configuration requirements of Luminaire Level Lighting Controls (LLLC) (C405.2.5)
- Occupant sensor controls in open plan office spaces less than 300 sq. ft. in area shall comply with Section C405.2.1.3





### Wireless



nLight AIR devices with an EM option must be grouped with a normal power sensing device to exit emergency operation. See control device spec sheet for details.

### **Bill of Materials**

Symbol	Qty	Product #	Description
	4	nPP16 D EFP	Relay Pack with 0-10V Dimming Output
	1	nPP16 D ER EFP	Emergency Relay Pack with 0-10V Dimming Output
	2	nPODMA DX	On/Off, Raise/Lower WallPod
	4	nCM PDT 9 RJB	Occupancy Sensor
	1	nCM ADCX DZ RJB	Dual Zone Daylight Sensor
	1	nPP20 PL	Plug Load Relay Pack

### **Bill of Materials**

Symbol	Qty	Product #	Description
	4	rPP20 D 24V EFP G2	Relay Pack with 0-10V Dimming Output
8	1	rPP20 D 24V EM EFP G2	Emergency Relay Pack with 0-10V Dimming Output
Ė	2	rPODBA DX G2	Battery Powered, On/Off, Raise/Lower WallPod
	5	rCMSB PDT 7 G2	Battery Powered Occupancy and Daylight Sensor
	1	rPP20 24V EFP G2	Plug Load Relay Pack

#### / OPERATIONAL DETAILS:

### **Light Fixtures:**

- All fixtures are dimmable
- Each row controlled independently
- Maximum level can be task tuned to any percentage via programming

### Occupancy Control:

- General lighting in each control zone may turn on to 100% upon occupancy. Unoccupied zones may come on automatically to not more than 20% or may stay off
- Fixtures and plug load automatically turn off when room becomes vacant
- Plug load turns on automatically
- General lighting must be controlled in zones not greater than 600 sq. ft.

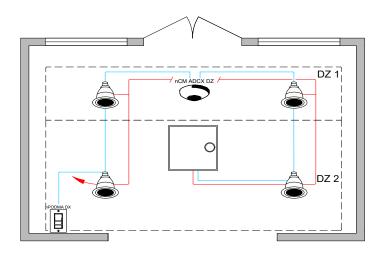
### **Daylight Control:**

- Smooth continuous dimming
- Daylight zones sizes defined by window size or skylight placement (not shown)
- Not required for offices without windows or that have loads <150W in sidelit zones

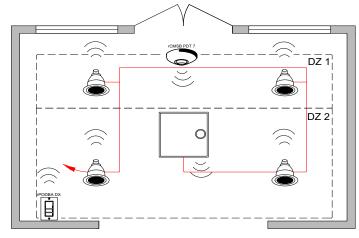
### Manual Control:

- On/off & raise/lower control
- Raise/lower control is not required for spaces with occupancy sensors but is recommended

- Room can be connected to nLight backbone to enable network control or time schedules (C405.2.2.1 - Time-Switch Controls), and also qualify for Enhanced Digital Lighting Controls (C406.4)
- HVAC control available through system-wide BACnet® interface option on the ECLYPSE controller
- Occupant sensor controls in open plan office spaces less than 300 sq. ft. in area shall comply with Section C405.2.1.3



### Wireless





### **Bill of Materials**

Line Voltage Wires

CAT-5e Cable

Symbol	Qty	Product #	Description
٥	4	See Notes	nLight Wired Enabled Downlight
0	1	See Notes	nLight Wired Enabled Troffer with Sensor Option
Ė	1	nPODMA DX	On/Off, Raise/Lower WallPod
	1	nCM ADCX DZ RJB	Dual Zone Daylight Sensor

Normal Power Feed

### **Bill of Materials**

Symbol	Qty	Product #	Description
	4	See Notes	nLight AIR Enabled Downlight
0	1	See Notes	nLight AIR Enabled Troffer with Sensor Option
	1	rPODBA DX G2	Battery Powered, On/Off, Raise/Lower WallPod
	1	rCMSB PDT 7 G2	Battery Powered Occupancy and Daylight Sensor

### / OPERATIONAL DETAILS:

#### **Light Fixtures:**

- All fixtures are dimmable
   Fixtures automatically
- Maximum level can be task tuned to any percentage via programming

### Occupancy Control:

- Fixtures automatically go to full bright when occupied
- Fixtures automatically turn off when room becomes vacant

#### **Daylight Control:**

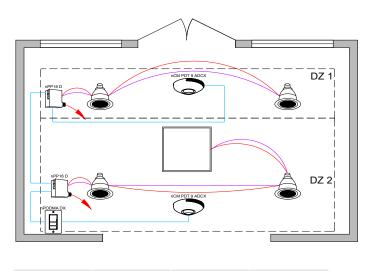
- Smooth continuous dimming
- Daylight zones sizes defined by window size or skylight placement (not shown)
- Not required for areas without windows or that have loads <150W in sidelit zones

#### **Manual Control:**

- On/off & raise/lower control of fixtures
- Raise/lower control is not required for spaces with occupancy sensors but is recommended

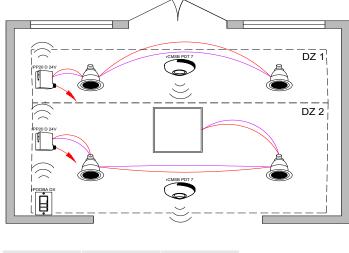
### / ADDITIONAL OPTIONS:

- Room can be connected to nLight backbone to enable network control or time schedules (C405.2.2.1 - Time-Switch Controls), and also qualify for Enhanced Digital Lighting Controls (C406.4)
- HVAC control available through system-wide BACnet<sup>®</sup> interface option on the ECLYPSE controller
- Wireless fixture embedded control and occupancy/ daylighting sensor options available, please see the fixture specification sheet
- nLight enabled fixtures comply with monitoring and configuration requirements of Luminaire Level Lighting Controls (LLLC) (C405.2.5)
- For emergency lighting control use a power pack with ER/EM option or nLight Enabled Fixture with emergency option



# CAT-5e Cable Line Voltage Wires Normal Power Feed 0-10V Wires

### **Wireless**



Line Voltage Wires	Normal Power Feed	0-10V Wires
	-	

### **Bill of Materials**

Symbol	Qty	Product #	Description
	2	nPP16 D EFP	Relay Pack with 0-10V Dimming Output
	1	nPODMA DX	On/Off, Raise/Lower WallPod
	2	nCM PDT 9 ADCX	Occupancy and Daylight Sensor

### **Bill of Materials**

Symbol	Qty	Product #	Description
	2	rPP20 D 24V EFP G2	Relay Pack with 0-10V Dimming Output
Ė	1	rPODBA DX G2	Battery Powered, On/Off, Raise/Lower WallPod
	2	rCMSB PDT 7 G2	Battery Powered Occupancy and Daylight Sensor

### / OPERATIONAL DETAILS:

### **Light Fixtures:**

- All fixtures are dimmable
   Fixtures automatically
- Maximum level can be task tuned to any percentage via programming

### Occupancy Control:

- Fixtures automatically go to full bright when occupied
- Fixtures automatically turn off when room becomes vacant

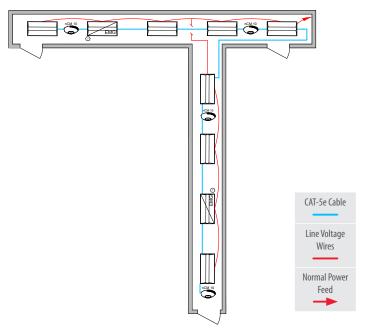
### **Daylight Control:**

- Smooth continuous dimming
- Daylight zones defined by relay module wiring
- Not required for areas without windows or that have loads <150W in sidelit zones

### Manual Control:

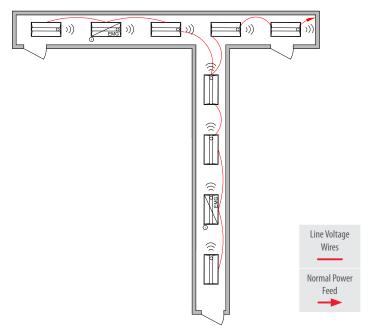
- On/off & raise/lower control of fixtures
- Raise/lower control is not required for spaces with occupancy sensors but is recommended

- Room can be connected to nLight backbone to enable network control or time schedules (C405.2.2.1 - Time-Switch Controls), and also qualify for Enhanced Digital Lighting Controls (C406.4)
- HVAC control available through system-wide BACnet® interface option on the ECLYPSE controller
- For emergency lighting control use a power pack with ER/EM option or nLight Enabled Fixture with emergency option



Ome nLight enabled emergency fixtures require separate normal and emergency connections. Wiring shown assumes battery backup emergency option. See fixture spec sheets for options and details.

### Wireless



Osome nLight AIR enabled emergency fixtures require separate normal and emergency connections. Wiring shown assumes battery backup emergency option. See fixture spec sheets for options and details.

#### **Bill of Materials**

Symbol	Qty	Product #	Description
	7	See Note	nLight Wired Enabled Troffer with Sensor Option
	2	See Note	nLight Wired Enabled Troffer with Battery Option
	4	nCM 10 RJB	Occupancy Sensor

#### **Bill of Materials**

Symbol	Qty	Product #	Description
	7	See Note	nLight AIR Enabled Troffer with Sensor Option
	2	See Note	nLight AIR Enabled Troffer with Battery Option

### / OPERATIONAL DETAILS:

#### **Light Fixtures:**

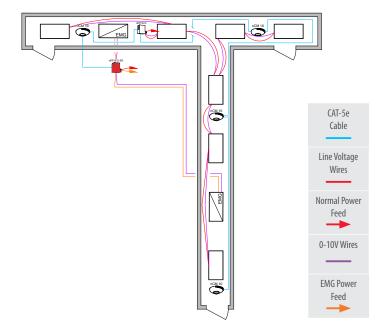
- All fixtures are dimmable
- All fixtures are controlled together or independently
- Maximum level can be task tuned to any percentage via programming

### **Occupancy Control:**

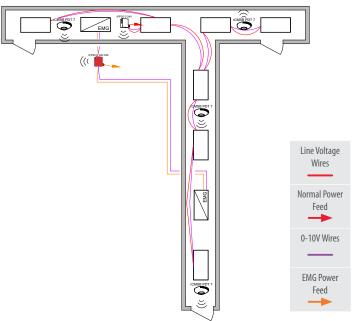
- Fixtures automatically go to full bright when occupied
- Fixtures automatically turn off or optionally can be configured to drop to low dim setting when space becomes vacant

Note: Contact your local lighting agent for more information on nLight enabled fixtures. nLight enabled fixtures provide Luminaire Level Lighting Controls (LLLC), as specified in the IECC 2021 CODE.

- Room can be connected to nLight backbone to enable network control or time schedules (C405.2.2.1 - Time-Switch Controls), and also qualify for Enhanced Digital Lighting Controls (C406.4)
- HVAC control available through system-wide BACnet® interface option on the ECLYPSE controller
- Wireless fixture embedded control and occupancy/ daylighting sensor options available, please see the fixture specification sheet
- nLight enabled fixtures comply with monitoring and configuration requirements of Luminaire Level Lighting Controls (LLLC) (C405.2.5)



### **Wireless**



1 nLight AIR devices with an EM option must be grouped with a normal power sensing device to exit emergency operation. See control device spec sheet for details.

#### **Bill of Materials**

Symbol	Qty	Product #	Description
	1	nPP16 D EFP	Relay Pack with 0-10V Dimming Output
	1	nPP16 D ER EFP	Emergency Relay Pack with 0-10V Dimming Output
	4	nCM 10 RJB	Occupancy Sensor

### **Bill of Materials**

Symbol	Qty	Product #	Description
	1	rPP20 D 24V EFP G2	Relay Pack with 0-10V Dimming Output
	1	rPP20 D 24V EM EFP G2	Emergency Relay Pack with 0-10V Dimming Output
	4	rCMSB PDT 7 G2	Battery Powered Occupancy Sensor

### / OPERATIONAL DETAILS:

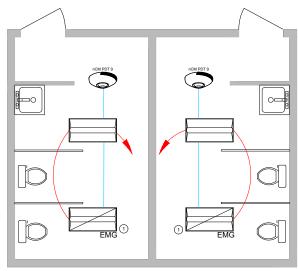
#### **Light Fixtures:**

- All fixtures are dimmable
- Maximum level can be task tuned to any percentage via programming

### **Occupancy Control:**

- Fixtures automatically go to full bright when occupied
- Fixtures automatically turn off or optionally can be configured to drop to low dim setting when space becomes vacant

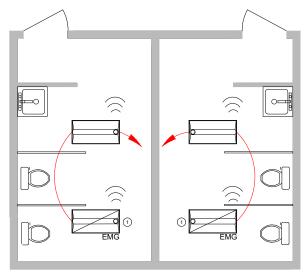
- Room can be connected to nLight backbone to enable network control or time schedules (C405.2.2.1 - Time-Switch Controls), and also qualify for Enhanced Digital Lighting Controls (C406.4)
- HVAC control available through system-wide BACnet® interface option on the ECLYPSE controller
- For emergency lighting control use a power pack with ER/EM option or nLight Enabled Fixture with emergency option



Ome nLight enabled emergency fixtures require separate normal and emergency connections. Wiring shown assumes battery backup emergency option. See fixture spec sheets for options and details.



### Wireless



Osome nLight AIR enabled emergency fixtures require separate normal and emergency connections. Wiring shown assumes battery backup emergency option. See fixture spec sheets for options and details.

Line Voltage Wires	Normal Power Feed
	-

### **Bill of Materials**

Symbol	Qty	Product #	Description
	2	See Note	nLight Wired Enabled Troffer
	2	See Note	nLight Wired Enabled Troffer with Battery Option
	2	nCM PDT 9 RJB	Occupancy Sensor

### **Bill of Materials**

Symbol	Qty	Product #	Description
	2	See Note	nLight AIR Enabled Troffer with Sensor Option
	2	See Note	nLight AIR Enabled Troffer with Battery Option

### / OPERATIONAL DETAILS:

#### **Light Fixtures:**

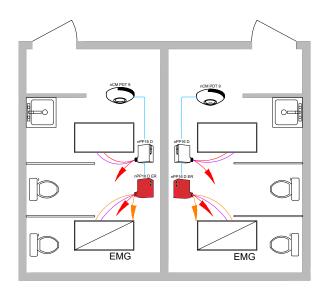
- All fixtures are dimmable
- All fixtures are controlled together or independently (per room)
- Maximum level can be task tuned to any percentage via programming

### **Occupancy Control:**

- Fixtures automatically go to full bright when occupied (or optionally can be configured to come on automatically to 50%)
- Fixtures automatically turn off when space becomes vacant

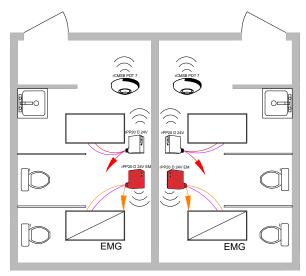
Note: Contact your local lighting agent for more information on nLight enabled fixtures. nLight enabled fixtures provide Luminaire Level Lighting Controls (LLLC), as specified in the IECC 2021 CODE.

- Room can be connected to nLight backbone to enable network control or time schedules (C405.2.2.1 - Time-Switch Controls), and also qualify for Enhanced Digital Lighting Controls (C406.4)
- HVAC control available through system-wide BACnet® interface option on the ECLYPSE controller
- Fixture embedded control and occupancy/ daylighting sensor options available, please see the fixture specification sheet
- nLight enabled fixtures comply with monitoring and configuration requirements of Luminaire Level Lighting Controls (LLLC) (C405.2.5)



# CAT-5e Cable 0-10V Wires Line Voltage Wires Normal Power Feed EMG Power Feed

### Wireless



1 nLight AIR devices with an EM option must be grouped with a normal power sensing device to exit emergency operation. See control device spec sheet for details.

0-10V Wires	Line Voltage Wires	Normal Power Feed	EMG Power Feed
		-	-

### **Bill of Materials**

Symbol	Qty	Product #	Description
	2	nPP16 D EFP	Relay Pack with 0-10V Dimming Output
	2	nPP16 D ER EFP	Emergency Module with 0-10V Dimming Output
	2	nCM PDT 9 RJB	Occupancy Sensor

### **Bill of Materials**

Symbol	Qty	Product #	Description
	2	rPP20 D 24V EFP G2	Relay Pack with 0-10V Dimming Output
	2	rPP20 D 24V EM EFP G2	Emergency Relay Pack with 0-10V Dimming Output
	2	rCMSB PDT 7 G2	Battery Powered Occupancy Sensor

### / OPERATIONAL DETAILS:

#### **Light Fixtures:**

- All fixtures are dimmable
- All fixtures are controlled together or independently (per room)
- Maximum level can be task tuned to any percentage via programming

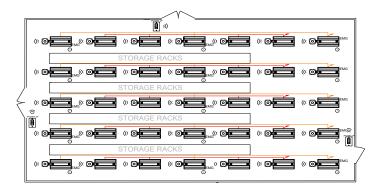
### **Occupancy Control:**

- Fixtures automatically go to full bright when occupied (or optionally can be configured to come on automatically to 50%)
- Fixtures automatically turn off when space becomes vacant

Note: Contact your local lighting agent for more information on nLight enabled fixtures. nLight enabled fixtures provide Luminaire Level Lighting Controls (LLLC), as specified in the IECC 2021 CODE.

- Room can be connected to nLight backbone to enable network control or time schedules (C405.2.2.1 - Time-Switch Controls), and also qualify for Enhanced Digital Lighting Controls (C406.4)
- HVAC control available through system-wide BACnet® interface option on the ECLYPSE controller
- Wireless fixture embedded control and occupancy/ daylighting sensor options available, please see the fixture specification sheet
- For emergency lighting control use a power pack with ER/EM option or nLight Enabled Fixture with emergency option

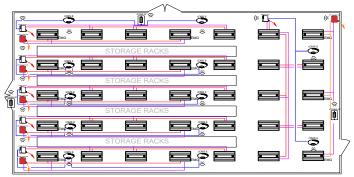
### Wireless with nLight Enabled Fixtures



Fixture(s) assumed to include nLight AIR EM emergency options. For battery backup option, no dedicated emergency circuit necessary. nLight AIR devices with an EM option must be grouped with a normal power sensing device to exit emergency operation. See control device spec sheet for details.



# Wireless with 0-10V Dimming Fixtures



nLight AIR devices with an EM option must be grouped with a normal power sensing device to exit emergency operation. See control device spec sheet for details.

Low Voltage Wires	0-10V Wires	Line Voltage Wires	Normal Power Feed	EMG Power Feed
			-	-

#### **Bill of Materials**

Symbol	Qty	Product #	Description
	20	See Note	nLight AIR Enabled High Bay Fixture with Sensor Option
0	15	See Note	nLight AIR Enabled High Bay Fixture with Sensor and EM Option
	3	rPODBA 2P G2	Battery Powered, 2-Pole, On/Off WallPod

#### **Bill of Materials**

Symbol	Qty	Product #	Description
	6	rPP20 D 24V EFP G2	Relay Pack with 0-10V Dimming Output
	6	rPP20 D 24V EM EFP G2	Emergency Relay Pack with 0-10V Dimming Output
	3	rPODBA 2P G2	Battery Powered, 2-Pole, On/Off WallPod
	12	rCMS 6 G2	Occupancy Sensor

### / OPERATIONAL DETAILS:

#### **Light Fixtures:**

- All fixtures are dimmable
- Maximum level can be task tuned to any percentage via programming

#### **Occupancy Control:**

- Fixtures automatically go to full bright when occupied
- Fixtures automatically turn off or optionally can be configured to drop to low dim setting when space becomes vacant

#### **Daylight Control:**

- Daylight responsive controls lights to full off when adequate daylight
- Not required for spaces without skylights or that have loads
   150W in toplit zones

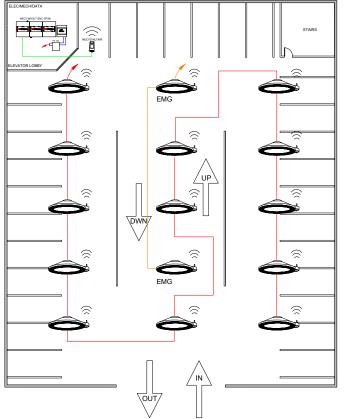
#### Manual Control:

 Safety may preclude the use of a manual control in these areas

### / ADDITIONAL OPTIONS:

- Room can be connected to nLight backbone to enable network control or time schedules (C405.2.2.1 - Time-Switch Controls), and also qualify for Enhanced Digital Lighting Controls (C406.4)
- HVAC control available through system-wide BACnet<sup>®</sup> interface option on the ECLYPSE controller
- Wireless fixture embedded control and occupancy/ daylighting sensor options available, please see the fixture specification sheet
- nLight enabled fixtures comply with monitoring and configuration requirements of Luminaire Level Lighting Controls (LLLC) (C405.2.5)

### Wireless Parking Garage





Low Voltage Wires

**USB** Cable

Line Voltage Wires

Normal Power Feed

> EMG Power Feed

Fixture(s) assumed to include nLight AIR EM emergency options. For battery backup option, no dedicated emergency circuit necessary. nLight AIR devices with an EM option must be grouped with a normal power sensing device to exit emergency operation. See control device spec sheet for details.

### **Bill of Materials**

Symbol	Qty	Product #	Description	
6	13	See Note	nLight AIR Enabled Canopy Fixture with Sensor Option	
	2	See Note	nLight AIR Enabled Canopy Fixture with Sensor and EM Option	
	1	nECY	nLight ECLYPSE Network System Controller	
	1	nECYD NLTAIR G2	nLight AIR Adapter	

#### / OPERATIONAL DETAILS:

#### **Light Fixtures:**

- All fixtures are dimmable
- All fixtures can be controlled together or independently
- Maximum level can be task tuned to any percentage via programming

#### **Occupancy Control:**

- Fixtures automatically go to full bright when occupied
- Fixtures automatically turn off or optionally can be configured to drop to low dim setting when space becomes vacant

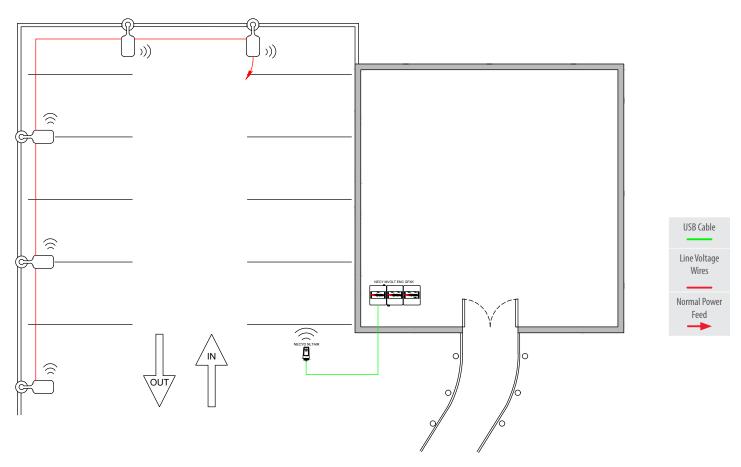
#### **Daylight Control:**

 Daylight responsive controls lights to full off when adequate daylight present

#### / ADDITIONAL OPTIONS:

- Devices can be connected to nLight backbone to enabled network control or time schedules, including time schedules (C405.2.2.1), lighting setback (C405.2.7.3), & exterior time-switch control (C405.2.6.4).
- Wireless fixture embedded control and occupancy/daylighting sensor options available, please see the fixture specification sheet
- nLight enabled fixtures comply with monitoring and configuration requirements of Luminaire Level Lighting Controls (LLLC) (C405.2.5)

### Wireless Site/Parking Area



### **Bill of Materials**

Symbol	Qty	Product #	Description
	5	See Note	nLight AIR Enabled Area Fixture
	1	nECY	nLight ECLYPSE Network System Controller
	1	nECYD NLTAIR G2	nLight AIR Adapter

### / OPERATIONAL DETAILS:

### **Light Fixtures:**

- All fixtures are dimmable
- All fixtures can be controlled together or independently
- Maximum level can be task tuned to any percentage via programming

### Occupancy Control:

- Fixtures automatically go to full bright when occupied
- Fixtures automatically turn off or optionally can be configured to drop to low dim setting when space becomes vacant

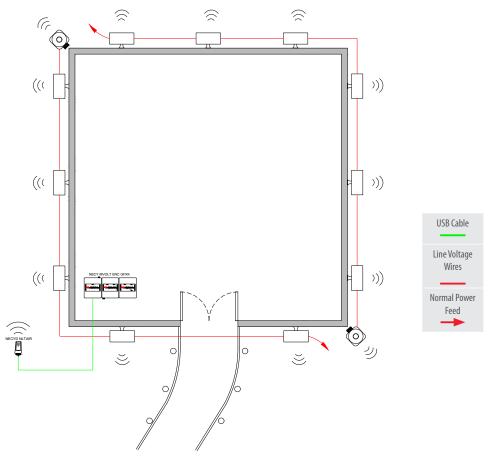
### **Daylight Control:**

 Daylight responsive controls lights to full off when adequate daylight present

### / ADDITIONAL OPTIONS:

- Devices can be connected to nLight backbone to enabled network control or time schedules, including time schedules (C405.2.2.1), lighting setback (C405.2.7.3), & exterior time-switch control (C405.2.6.4).
- Wireless fixture embedded control and occupancy/daylighting sensor options available, please see the fixture specification sheet
- nLight enabled fixtures comply with monitoring and configuration requirements of Luminaire Level Lighting Controls (LLLC) (C405.2.5)

### Wireless Facade and Landscaping



### **Bill of Materials**

Symbol	Qty	Product #	Description	
	11	See Note	nLight AIR Enabled Wall Mount	
	1	nECY	nLight ECLYPSE Network System Controller	
	1	nECYD NLTAIR G2	nLight AIR Adapter	
	2	rSBOR	nLight AIR Sensor and Wireless Repeater	

### / OPERATIONAL DETAILS:

#### **Light Fixtures:**

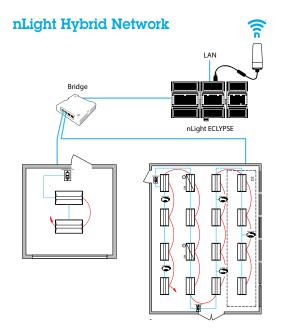
- All fixtures are dimmable
- All fixtures can be controlled together or independently
- Maximum level can be task tuned to any percentage via programming

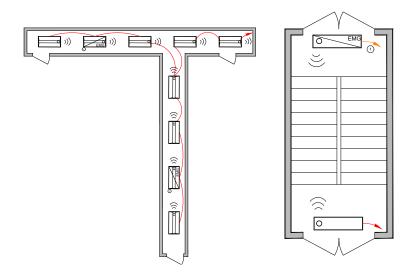
#### **Daylight Control:**

 Daylight responsive controls lights to full off when adequate daylight present

Note: Contact your local lighting agent for more information on nLight enabled fixtures. nLight enabled fixtures provide Luminaire Level Lighting Controls (LLLC), as specified in the IECC 2021 CODE.

- Devices can be connected to nLight backbone to enabled network control or time schedules, including time schedules (C405.2.2.1), lighting setback (C405.2.7.3), & exterior time-switch control (C405.2.6.4).
- Wireless fixture embedded control and occupancy/daylighting sensor options available, please see the fixture specification sheet
- nLight enabled fixtures comply with monitoring and configuration requirements of Luminaire Level Lighting Controls (LLLC) (C405.2.5)





### **Bill of Materials**

Symbol	Qty	Product #	Description
	1	nBRG 8 KIT	8-Port Backbone Bridge
	1	nECY MVOLT ENC	nLight ECLYPSE Network System Controller and Optional BMS Interface
	1	nECYD NLTAIR G2	nLight AIR Adapter

### **Programmable Time Clock Control:**

Although not pictured within each of the individual room design guides, each nLight controlled space can be connected via an nLight backbone to create a networked nLight lighting control system capable of meeting the requirements of IECC 2021 Provision C405.2.2.1, Time-Switch Controls.

	Control Requirement	Code Provision	nLight Solut	ion Details		
			nLight WallPod devices provide a user with local control of lighting within WallPods are available in multiple styles – each with varying features and the styles is a second with the styles of the style of	an nLight controlled space. user experiences.		
			Push-Button WallPod	Graphic WallPod*		
	Manual Control (Local Switch)		nPODMA Series rPODBA Series	nLight UNITOUCH Touchscreen Wall Switch		
			Traditional tactile buttons and LED user feedback.	Full-color touch screen provides a sophisticated look and feel.		
			Individual nLight control groups (i.e.: rooms) can be easily networked toge "backbone" made up of one or more nLight bridge devices and/or nLight A controller provides programmable time clock functionality for an nLight ne software applications (via an Ethernet LAN / WAN connection).	AIR adapters and an nLight ECLYPSE system controller. The system		
ontrol	Time-Switch Controls	C405.2.2.1	Network Syste	m Controller		
Shut-Off Control	and Exterior Lighting Control (via System Controller) C405.2.7.4 C405.2.7.4		Network System Controller			
			Additional benefits of installing an nLight backbone include remote status interface capability.	monitoring, system-wide configuration changes, and BMS		
	Full Auto-Off via Occupancy Sensor		nLight occupancy sensors utilize 100% digital passive infrared (PIR) detection, come in several mounting styles, and offer multiple coverage pattern options. Additionally, nLight sensors are available with patented Microphonics™ dual technology detection for rooms with obstructions. Configuring for full off vs. partial off control is done with system programming.			
		C405.2.1.1, Exception	360° Occupancy Sensor	120° WideView Corner Sensor*		
	Manual On, Auto-On <=50%, Full Automatic On		nCM Series rCMS Series rCMSB Series	nWV Series		
			Surface mounts to ceiling tiles or sheetrock/plaster.	Directly mounts in corner or to ceiling via repositionable ceiling bracket.		
			nLight provides multiple options for controlling continuous dimming lumi be controlled together and with a common user experience.	inaires. This allows spaces with several lighting types and technologies to		
			nLight Enabled Acuity Brands Fixtures	Dimming Relay Packs		
_	Light- Reduction Controls	eduction C405.2.3.1		nPP16 Series rPP20 Series		
Light Level Control			Acuity Brands offers a wide variety of LED fixtures with factory installed integrated nLight controls that provide smooth continuous dimming.	nLight dimming relay enable control of any 0-10VDC dimmable LED luminaire.		
Light		C405.2.4.1	nLight offers standalone daylight harvesting sensors as well as occupancy sarious housings and provide continuous dimming control of any/all netw being its own daylight zone.			
	Daylight- Responsive	C405.2.4.2 C405.2.7.1	Ceiling Mount Dimming Photocell	Recessed Mount Dimming Photocell*		
	Controls	C405.2.8.2 C405.2.8.3	nCM Series rCMSB Series	nRM Series		

<sup>\*</sup>Available with nLight Wired products only.

Note: This summary is for general information purposes only and is provided without any warranty as to accuracy, completeness, or otherwise. The user should read the applicable code sections for more complete and detailed descriptions of code requirements and exceptions and should consult with a professional engineering or other competent advisor before making any decision or taking any action based on this summary.

# 2021 IECC and Emergency Lighting

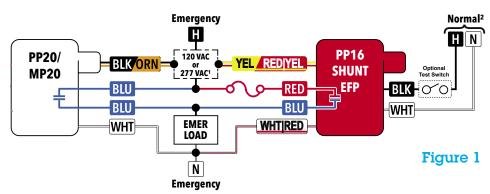
The nLight platform offers flexible, UL 924 compliant control of emergency lighting. It addresses the needs of conventional projects that use extra wiring to charge battery packs inside of fixtures or to tell control devices to enter an emergency state when normal power is lost. Traditional lighting controls would make use of a shunt device in addition to a lighting control device (Figure 1). nLight consolidates the shunt device and lighting control device into a single digital device, which reduces installation and maximizes control (Figure 2). Wireless products also offer power detection through devices connected to normal power to initiate emergency control when normal power is lost. This modern method removes the need for extra wiring, further reducing the cost of installing emergency controls without sacrificing the intelligence and configurability that is expected from nLight devices (Figure 3).

IECC lighting controls requirement C405.2 (and subsection 405.2.7 for exterior lighting controls) provides exceptions for emergency and egress lighting, indicating that lighting controls are not required for the following types of lighting:

- Areas designated as security or emergency areas that are required to be continuously lighted.
- Interior exit stairways, interior exit ramps and exit passageways.
- Emergency egress lighting that is normally off.
- Lighting for covered vehicle entrances or exits from buildings or parking structures where required for safety, security or eye adaptation.

Generally speaking, lighting that is normally on during occupied periods, normally dimmed or off during unoccupied periods, and also used to provide for egress during emergency power conditions should be controlled in compliance with C405.2. nLight features various UL 924 listed options that can be specified to provide both lighting control in compliance with IECC and emergency operation in compliance with locally enforced fire codes.

### **Traditional Shunt**



### Control With Built-In Emergency Option Via Normal Power Sense

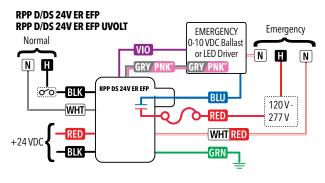


Figure 2

### Control With Built-In Emergency Option Via nLight AIR EM

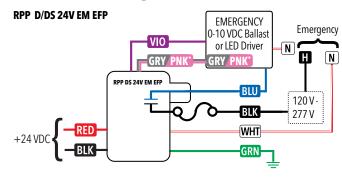


Figure 3

# **nLight Enabled Fixtures**

Acuity Brands offers the industry's broadest portfolio of controls enabled fixtures. Please scan the QR code to see the current nLight enabled fixtures.



nLight AIR Enabled Luminaires



nLight Wired Enabled Luminaires

## CLAIRITY™+ Mobile App

Quick and Easy Lighting Configuration and Control In the Palm of Your Hand

## nLight Wired







The nLight Wired micro-application of CLAIRITY+ is a cost-effective method that simplifies programming and reduces start-up times for nLight devices in smaller projects.

The Bluetooth® word mark and logos are registered trademarks owned by Bluettoth SIG, Inc. and any use of such marks by Acuity Brands Lighting is under license.

### nLight AIR



The nLight AIR application provides easy startup, configuration and modification of nLight® AIR wireless controls. This cloud connected app allows validated end users (electrical contractors, sales agents or facility maintenance professionals) to start up, configure and troubleshoot from a compatible smartphone or tablet.



# Additional Resources

### **Acuity Controls Typical Layout Drawings**

https://www.acuitybrands.com/resources/tools-and-documents/typicals

#### **IECC**

http://www.iccsafe.org/

Use the Following Sections of the IECC 2021 Code as Reference:

Section C405.2.1.1.2 – Manual-On or Partial-On Section C405.2.1.1, – Full Automatic On

Exception

Section C405.2.6.1 – Local Switch

Section C405.2.2.1 – Programmable Timeclock
Section C405.2.4 – Daylight-Responsive Controls
Section C405.2.3.1 – Manual Lighting Reduction
Section C405.2.7 – Exterior Lighting Controls

Section C406.4 – Enhanced Digital Lighting Controls

### **Explore Acuity Academy**

Acuity Academy provides educational resources for individuals wanting to expand their lighting, controls and building management technical knowledge. On Acuity Academy, you can register for instructor-led classes, take e-learning courses or watch videos and recorded content. <a href="https://www.acuitybrands.com/resources/training-and-education">https://www.acuitybrands.com/resources/training-and-education</a>

### nLight Lighting Controls Platform Page

www.nlightcontrols.com

**A+ Certified** solutions from Acuity Brands help you quickly and confidently select and implement lighting systems that are both compatible and consistent.

For lighting applications, A+ means verified consistent performance, visual appearance and system interoperability of all luminaires and controls within the certified solutions. For lighting professionals it means confidence that all parts of the lighting system will work together and meet common Acuity Brands specifications.

Go to www.acuitybrands.com/solutions/a-certified or contact your local Acuity Brands representative for more information.

The Bluetooth® word mark and logos are registered trademarks owned by Bluetooth SIG, Inc. and any use of such marks by Acuity Brands Lighting is under license.

